Search for Neutrino-Induced Neutral Current Δ Radiative Decay in MicroBooNE and a First Test of the MiniBooNE Low Energy Excess Under a Single-Photon Hypothesis

P. Abratenko,³³ R. An,¹⁴ J. Anthony,⁴ L. Arellano,¹⁸ J. Asaadi,³² A. Ashkenazi,³⁰ S. Balasubramanian,¹¹ B. Baller,¹¹ C. Barnes,²⁰ G. Barr,²³ V. Basque,¹⁸ L. Bathe-Peters,¹³ O. Benevides Rodrigues,²⁹ S. Berkman,¹¹ A. Bhanderi,¹⁸ A. Bhat,²⁹ M. Bishai,² A. Blake,¹⁶ T. Bolton,¹⁵ J. Y. Book,¹³ L. Camilleri,⁹ D. Caratelli,¹¹ I. Caro Terrazas,⁸ R. Castillo Fernandez,¹¹ F. Cavanna,¹¹ G. Cerati,¹¹ Y. Chen,¹ D. Cianci,⁹ J. M. Conrad,¹⁹ M. Convery,²⁶ L. Cooper-Troendle,³⁶ J. I. Crespo-Anadón,⁵ M. Del Tutto,¹¹ S. R. Dennis,⁴ P. Detje,⁴ A. Devitt,¹⁶ R. Diurba,²¹ R. Dorrill,¹⁴ K. Duffy,¹¹ S. Dytman,²⁴ B. Eberly,²⁸ A. Ereditato,¹ J. J. Evans,¹⁸ R. Fine,¹⁷ G. A. Fiorentini Aguirre,²⁷ R. S. Fitzpatrick,²⁰ B. T. Fleming,³⁶ N. Foppiani,¹³ D. Franco,³⁶ A. P. Furmanski,²¹ D. Garcia-Gamez,¹² S. Gardiner,¹¹ G. Ge,⁹ S. Gollapinni,^{31,17} O. Goodwin,¹⁸ E. Gramellini,¹¹ P. Green,¹⁸ H. Greenlee,¹¹ W. Gu,² R. Guenette,¹³ P. Guzowski,¹⁸ L. Hagaman,³⁶ O. Hen,¹⁹ C. Hilgenberg,²¹ G. A. Horton-Smith,¹⁵ A. Hourlier,¹⁹ R. Itay,²⁶ C. James,¹¹ X. Ji,² L. Jiang,³⁴ J. H. Jo,³⁶ R. A. Johnson,⁷ Y.-J. Jwa,⁹ D. Kalra,⁹ N. Kamp,¹⁹ N. Kaneshige,³ G. Karagiorgi,⁹ W. Ketchum,¹¹ M. Kirby,¹¹ T. Kobilarcik,¹¹ I. Kreslo,¹ R. LaZur,⁸ I. Lepetic,²⁵ K. Li,³⁶ Y. Li,² K. Lin,¹⁷ B. R. Littlejohn,¹⁴ W. C. Louis,¹⁷ X. Luo,³ K. Manivannan,²⁹ C. Mariani,³⁴ D. Marsden,¹⁸ J. Marshall,³⁵ D. A. Martinez Caicedo,²⁷ K. Mason,³³ A. Mastbaum,²⁵ N. McConkey,¹⁸ V. Meddage,¹⁵ T. Mettler,¹ K. Miller,⁶ J. Mills,³³ K. Mistry,¹⁸ A. Mogan,³¹ T. Mohayai,¹¹ J. Moon,¹⁹ M. Mooney,⁸ A. F. Moor,⁴ C. D. Moore,¹¹ L. Mora Lepin,¹⁸ J. Mousseau,²⁰ M. Murphy,³⁴ D. Naples,²⁴ A. Navrer-Agasson,¹⁸ M. Nebot-Guinot,¹⁰ R. K. Neely,¹⁵ D. A. Newmark,¹⁷ J. Nowak,¹⁶ M. Nunes,²⁹ O. Palamara,¹¹ V. Paolone,²⁴ A. Papadopoulou,¹⁹ V. Papavassiliou,²² S. F. Pate,²² N. Patel,¹⁶ A. Paudel,¹⁵ Z. Pavlovic,¹¹ E. Piasetzky,³⁰ I. D. Ponce-Pinto,³⁶ S. Prince,¹³ X. Qian,² J. L. Raaf,¹¹ V. Radeka,² A. Rafique,¹⁵ M. Reggiani-Guzzo,¹⁸ L. Ren,²² L. C. J. Rice,²⁴ L. Rochester,²⁶ J. Rodriguez Rondon,²⁷ M. Rosenberg,²⁴ M. Ross-Lonergan,⁹ G. Scanavini,³⁶ D. W. Schmitz,⁶ A. Schukraft,¹¹ W. Seligman,⁹ M. H. Shaevitz,⁹ R. Sharankova,³³ J. Shi,⁴ J. Sinclair,¹ A. Smith,⁴ E. L. Snider,¹¹ M. Soderberg,²⁹ S. Söldner-Rembold,¹⁸ P. Spentzouris,¹¹ J. Spitz,²⁰ M. Stancari,¹¹ J. St. John,¹¹ T. Strauss,¹¹ K. Sutton,⁹ S. Sword-Fehlberg,²² A. M. Szelc,¹⁰ W. Tang,³¹ K. Terao,²⁶ C. Thorpe,¹⁶ D. Totani,³ M. Toups,¹¹ Y.-T. Tsai,²⁶ M. A. Uchida,⁴ T. Usher,²⁶ W. Van De Pontseele,^{23,13} B. Viren,² M. Weber,¹ H. Wei,² Z. Williams,³² S. Wolbers,¹¹ T. Wongjirad,³³ M. Wospakrik,¹¹ K. Wresilo,⁴ N. Wright,¹⁹ W. Wu,¹¹ E. Yandel,³ T. Yang,¹¹ G. Yarbrough,³¹ L. E. Yates,¹⁹ H. W. Yu,² G. P. Zeller,¹¹ J. Zennamo,¹¹ and C. Zhang² (The MicroBooNE Collaboration)* ¹Universität Bern, Bern CH-3012, Switzerland ²Brookhaven National Laboratory (BNL), Upton, NY, 11973, USA ³University of California, Santa Barbara, CA, 93106, USA ⁴University of Cambridge, Cambridge CB3 0HE, United Kingdom ⁵ Centro de Investigaciones Energéticas, Medioambientales y Tecnológicas (CIEMAT), Madrid E-28040, Spain ⁶University of Chicago, Chicago, IL, 60637, USA ⁷University of Cincinnati, Cincinnati, OH, 45221, USA ⁸Colorado State University, Fort Collins, CO, 80523, USA ⁹Columbia University, New York, NY, 10027, USA

¹⁰ University of Edinburgh, Edinburgh EH9 3FD, United Kingdom ¹¹Fermi National Accelerator Laboratory (FNAL), Batavia, IL 60510, USA

¹²Universidad de Granada, Granada E-18071, Spain

¹³Harvard University, Cambridge, MA 02138, USA

¹⁴Illinois Institute of Technology (IIT), Chicago, IL 60616, USA

¹⁵Kansas State University (KSU), Manhattan, KS, 66506, USA

¹⁶Lancaster University, Lancaster LA1 4YW, United Kingdom

¹⁷Los Alamos National Laboratory (LANL), Los Alamos, NM, 87545, USA

¹⁸ The University of Manchester, Manchester M13 9PL, United Kingdom

¹⁹Massachusetts Institute of Technology (MIT), Cambridge, MA, 02139, USA

²⁰University of Michigan, Ann Arbor, MI, 48109, USA

²¹University of Minnesota, Minneapolis, MN, 55455, USA

²²New Mexico State University (NMSU), Las Cruces, NM, 88003, USA

²³ University of Oxford, Oxford OX1 3RH, United Kingdom

²⁴University of Pittsburgh, Pittsburgh, PA, 15260, USA ²⁵Rutgers University, Piscataway, NJ, 08854, USA

²⁶SLAC National Accelerator Laboratory, Menlo Park, CA, 94025, USA

²⁷South Dakota School of Mines and Technology (SDSMT), Rapid City, SD, 57701, USA

²⁸ University of Southern Maine, Portland, ME, 04104, USA

²⁹Syracuse University, Syracuse, NY, 13244, USA

³⁰ Tel Aviv University, Tel Aviv, Israel, 69978

³¹University of Tennessee, Knoxville, TN, 37996, USA

³²University of Texas, Arlington, TX, 76019, USA

³³ Tufts University, Medford, MA, 02155, USA

³⁴Center for Neutrino Physics, Virginia Tech, Blacksburg, VA, 24061, USA

³⁵ University of Warwick, Coventry CV4 7AL, United Kingdom

³⁶Wright Laboratory, Department of Physics, Yale University, New Haven, CT, 06520, USA

(Dated: October 1, 2021)

We report results from a search for neutrino-induced neutral current (NC) resonant $\Delta(1232)$ baryon production followed by Δ radiative decay, with a $\langle 0.8 \rangle$ GeV neutrino beam. Data corresponding to MicroBooNE's first three years of operations $(6.80 \times 10^{20} \text{ protons on target})$ are used to select single-photon events with one or zero protons and without charged leptons in the final state $(1\gamma 1p \text{ and } 1\gamma 0p, \text{ respectively})$. The background is constrained via an *in-situ* high-purity measurement of NC π^0 events, made possible via dedicated $2\gamma 1p$ and $2\gamma 0p$ selections. A total of 16 and 153 events are observed for the $1\gamma 1p$ and $1\gamma 0p$ selections, respectively, compared to a constrained background prediction of 20.5 ± 3.65 (sys.) and 145.1 ± 13.8 (sys.) events. The data lead to a bound on an anomalous enhancement of the normalization of NC Δ radiative decay of less than 2.3 times the predicted nominal rate for this process at the 90% confidence level (CL). The measurement disfavors a candidate photon interpretation of the MiniBooNE low-energy excess as a factor of 3.18 times the nominal NC Δ radiative decay rate at the 94.8% CL, in favor of the nominal prediction, and represents a greater than 50-fold improvement over the world's best limit on single-photon production in NC interactions in the sub-GeV neutrino energy range.

For over two decades, the anomalous signals consisting of MiniBooNE's low-energy excess (LEE) [1–3] and the prior LSND [4] $\overline{\nu}_e$ appearance results have been at the forefront of neutrino physics. Each has been interpreted as evidence for new types of neutrinos or other physics beyond the Standard Model (SM). The existence of new particles would be the first evidence for a new paradigm of physics associated with the neutrino sector, and would have profound ramifications for all particle physics, astrophysics, and cosmology. Key to the puzzle, MiniBooNE could not differentiate neutrino interactions producing an electron (such as from ν_e appearance due to light sterile neutrinos) from those with a single photon in the final state. Thus, both types of interactions must be examined independently as a source of the LEE.

Neutrino-induced neutral current (NC) production of the $\Delta(1232)$ baryon resonance with subsequent Δ radiative decay is predicted to be the dominant source of single photons in neutrino-argon scattering below 1 GeV [5]. Although Δ radiative decay is predicted in the SM, it has never been directly observed in neutrino scattering. Previous searches have been performed by the T2K [6] and NOMAD [7] experiments with average incident neutrino energies, E_{ν} , of 0.85 and 25 GeV, respectively, resulting in leading limits on this process. Although on a different target, T2K's result is closest in E_{ν} to that of the Mini-BooNE beam. However, the 90% confidence level (CL) limit is ~ 100 times the theoretically predicted rate of NC Δ radiative decay.

In this letter, we present the world's most sensitive search for NC $\Delta \rightarrow N\gamma$, where N = p, n, using neutrinoargon scattering data collected by the MicroBooNE detector [8]. MicroBooNE is an 85 metric ton active volume liquid argon time projection chamber (LArTPC) situated at a similar baseline in the same muon neutrino dominated Booster Neutrino Beam (BNB) at Fermilab [9] as MiniBooNE, with $\langle E_{\nu} \rangle = 0.8$ GeV. The measurement makes use of data corresponding to a BNB exposure of 6.80×10^{20} protons on target (POT), collected during 2016-2018. LArTPC technology allows MicroBooNE to distinguish electromagnetic showers originating from electrons or photons based on ionization energy deposition (dE/dx) at the start of the shower, and the non-zero conversion distance of the photon relative to the interaction vertex.

This search represents a first for this process with argon as the neutrino target, and also constitutes the first test of the MiniBooNE LEE under a single-photon interpretation. In a fit to the radial distribution of the Mini-BooNE data with statistical errors only, an enhancement of NC $\Delta \rightarrow N\gamma$ (as predicted by the NUANCE [10] neutrino event generator on CH₂) by a normalization factor of $x_{\rm MB} = 3.18$ (quoted with no uncertainty) was found to provide the best fit for the observed LEE [3]. We perform an explicitly model-dependent test of this interpretation, cast as a factor of 3.18 enhancement to the predicted NC $\Delta \rightarrow N\gamma$ rate in MicroBooNE, under a two-hypothesis $\Delta\chi^2$ test between the enhanced rate and the nominal NC $\Delta \rightarrow N\gamma$ prediction.

MicroBooNE uses a custom tune [11] of the GENIE neutrino event generator v3.0.6 [12, 13] to simulate neutrinoargon interactions. At BNB energies, the dominant source of single-photon production with no charged leptons or pions in the final state is NC $\Delta(1232) \rightarrow N\gamma$. This process is included in the MicroBooNE nominal prediction exactly as modeled in GENIE. Higher-order resonances and coherent single-photon production [14] are not currently included in the simulation, but are each estimated to contribute at the 10% level or less.

The MicroBooNE NC $\Delta \rightarrow N\gamma$ search exclusively targets events with a single, photon-like electromagnetic shower and either no other visible activity or one visible final-state proton. These are referred to as $1\gamma 0p$ and $1\gamma 1p$ events and primarily probe $\Delta \to n\gamma$ and $\Delta \to p\gamma$ decays, respectively. The analysis selects and simultaneously fits $1\gamma 1p$ and $1\gamma 0p$ data-to-Monte Carlo (MC) simulated distributions together with two additional, mutually exclusive but highly correlated event samples: $2\gamma 1p$, and $2\gamma 0p$. The signal, defined as all true NC $\Delta \rightarrow N\gamma$ events whose true interaction vertex is inside the active TPC, contributes predominantly to the 1γ event samples. The high-statistics 2γ samples are enhanced in NC $\Delta \to N\pi^0$ production, which is the dominant source of mis-identified background to the $1\gamma 1p$ and $1\gamma 0p$ event samples.

Reconstruction of all four event samples makes use of the Pandora framework [15]. Reconstructed ionization charge hits are clustered and matched across three 2D projected views of the MicroBooNE active TPC volume into 3D reconstructed objects. These are then classified as tracks or showers based on a multivariate classifier score and aggregated into candidate neutrino interactions. The topological selection of interactions with exactly one shower and zero or one tracks represents the basis of the 1γ selections. Subsequently, pre-selection requires that the reconstructed vertex, shower-start point and track (as applicable) are all fully contained within the detector fiducial volume. A minimum energy requirement is imposed on the shower, ensuring good reconstruction performance, and a maximum track length requirement is imposed on the track, rejecting obvious muon backgrounds. Tracks are also required to have a high dE/dx consistent with that of a proton. Finally, an opening angle requirement between the track and shower directions is applied to eliminate co-linear events where the start of a shower can be mis-reconstructed as a track.

The pre-selected events are fed into a set of boosted decision trees (BDTs), each designed to reject a distinct background and select NC $\Delta \rightarrow N\gamma$ events. The gradient boosting algorithm XGBoost [16] is used to train the BDTs. A cosmic BDT rejects cosmogenic backgrounds and is trained on cosmic ray data events collected when no neutrino beam was present. Track calorimetry is used to reject cosmic muons, with track and shower directionality-based variables proving powerful discriminators. A NC π^0 BDT compares the relationship of the reconstructed shower and track to those expected from π^0 decay kinematics to separate true single-photon events from those containing a π^0 decay where a second photon is not reconstructed. A charged current (CC) ν_e BDT

Selection Stage	$1\gamma 1p$ eff.	$1\gamma 0p$ eff.
Topological	19.4%	13.5%
Pre-selection	63.9%	98.4~%
BDT Selection	32.1%	39.8%
Combined	3.99%	5.29%

TABLE I. Signal efficiencies for the $1\gamma 1p$ and $1\gamma 0p$ selections. The topological and combined efficiencies are evaluated relative to all true NC $\Delta \rightarrow N\gamma$ events inside the active TPC in the simulation (124.1 events expected for 6.80×10^{20} POT). The pre-selection and BDT selection efficiencies are evaluated relative to their respective preceding selection stage.

targets the intrinsic ν_e background events. Here, the photon conversion distance and shower calorimetry play important roles. A fourth BDT is designed to veto events in which a second shower from a π^0 decay deposits some charge, but fails 3D shower reconstruction. Such events can result in 2D charge hits near the neutrino interaction that are not associated with a 3D object. A planeby-plane clustering algorithm, DBSCAN [17], is used to group these unassociated hits, and properties including direction, shape and energy of the cluster are used to determine consistency with a second shower from a π^0 decay. A final CC ν_{μ} -focused BDT removes any remaining backgrounds, primarily targeting the muon track through track calorimetry variables.

The $1\gamma 1p$ selection uses all five BDTs. The absence of a track in the $1\gamma 0p$ sample means that the $1\gamma 0p$ selection cannot use these BDTs identically, as it is limited to only shower variables. As such, it uses variations of the cosmic and NC π^0 BDTs, and a third BDT merging the functionality of the CC ν_e and CC ν_{μ} -focused BDTs, targeting all remaining backgrounds. All BDTs are trained explicitly to select well-reconstructed NC $\Delta \rightarrow N\gamma$ events. While model-dependent, this leverages the kinematics and correlations between the track and shower associated with $\Delta(1232)$ resonance decay, particularly for the $1\gamma 1p$ selection. The BDTs for the $1\gamma 1p$ and $1\gamma 0p$ selections are trained and optimized for each selection independently, through a scan over grids of their BDT classifier scores. The optimized BDT classifier score cuts correspond to the highest statistical significance of the NC $\Delta \rightarrow N\gamma$ signal over background in each sample. The topological, pre-selection, BDT selection, and combined signal efficiencies are summarized in Table I.

The number of predicted background (both from simulation and cosmic ray data) events and NC $\Delta \rightarrow N\gamma$ signal events after BDT selection are summarized in Table II. A significant background to the search for singlephoton events is NC π^0 events in which one of the decay photons is not reconstructed. This happens for a variety of reasons: (a) one of the photons from the π^0 decay may leave the detector active TPC volume before interacting, (b) the π^0 decay may be highly asymmetric leading to a secondary photon that is low in energy

Process	$1\gamma 1p$	$1\gamma 0p$
NC $1\pi^0$ Non-Coherent	24.0	68.1
NC $1\pi^0$ Coherent	0.0	7.6
$CC \nu_{\mu} 1\pi^0$	0.5	14.0
$\operatorname{CC} \nu_e$ and $\bar{\nu}_e$	0.4	11.1
BNB Other	2.1	18.1
Dirt (outside TPC)	0.0	36.4
Cosmic Ray Data	0.0	10.0
Total Background (Unconstr.)	27.0	165.4
NC $\Delta \to N\gamma$	4.88	6.55

TABLE II. The expected event rates in the $1\gamma 1p$ and $1\gamma 0p$ samples. "Dirt (outside TPC)" represents any neutrino interaction that originates outside the active TPC, but scatters inside. Relative to topological selection stage, the ν_e CC rejection is 99.8% and 87.6% for $1\gamma 1p$ and $1\gamma 0p$, respectively.

and not reconstructed, (c) both photons may be approximately co-linear and overlapping and thus reconstructed as a single shower, or (d) the secondary photon may fall in a region of unresponsive wires, leading to poor reconstruction efficiency. Motivated by the background contribution of NC π^0 events, the $2\gamma 1p$ and $2\gamma 0p$ event samples serve to constrain the rate of NC π^0 background. The 2γ samples follow the same topological, pre-selection and BDT selection scheme as the 1γ samples (see supplemental materials). The selected $2\gamma 1p$ and $2\gamma 0p$ events are shown in Fig. 1 as a function of reconstructed π^0 momentum, with a true NC $1\pi^0$ event purity of 63.4% and 59.6%, respectively. The data-to-MC simulation ratio in the $2\gamma 1p$ and $2\gamma 0p$ samples is 0.80 ± 0.22 (stat. \oplus sys.) and 0.91 ± 0.19 (stat. \oplus sys.), respectively, showing an overall deficit but one that is within 1σ .

The selected data and MC predictions are compared in a fit with a single free parameter corresponding to the normalization (x_{Δ}) of the nominal rate of NC $\Delta \rightarrow N\gamma$. A single bin is used for each of the $1\gamma 1p$ and $1\gamma 0p$ event samples, with reconstructed shower energy bin boundaries of 0-600 MeV and 100-700 MeV, respectively. The one-bin $1\gamma 1p$ and $1\gamma 0p$ event rates are fit simultaneously with the $2\gamma 1p$ and $2\gamma 0p$ distributions shown in Fig. 1. The fit makes use of a covariance matrix that encapsulates statistical and systematic uncertainties and bin-tobin correlations, allowing for both the expected rate and uncertainties of the NC π^0 backgrounds in the 1γ samples to be effectively constrained by the high-statistics data observed in the 2γ samples.

The normalization x_{Δ} can also be reinterpreted as a scaling of the effective branching fraction $\mathcal{B}_{\text{eff}}(\Delta \to N\gamma)$, where the nominal prediction $(x_{\Delta} = 1)$ corresponds to an effective branching fraction of 0.6%. The NC $\Delta \to N\gamma$ rate in GENIE is parametrized as a function of the offshell Δ invariant mass, W. Although GENIE prescribes a normalization uncertainty for $\mathcal{B}_{\text{eff}}(\Delta \to N\gamma)$, this uncertainty is not included in the fit. The Feldman-Cousins [18] approach is followed to construct the confidence in-

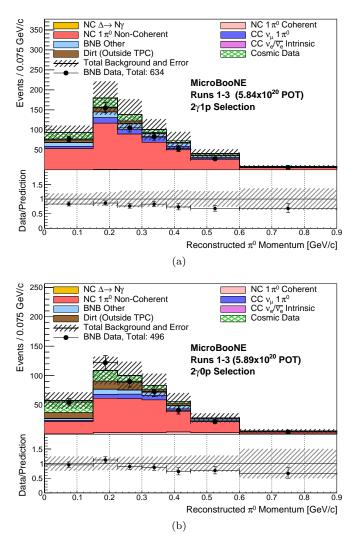


FIG. 1. Data and MC comparisons of the reconstructed π^0 momentum distributions for the (a) $2\gamma 1p$ and (b) $2\gamma 0p$ selected events.

tervals for x_{Δ} given the best fit to the observed data, with a metric of $\Delta \chi^2$ defined using the Combined-Neyman-Pearson χ^2 [19] as an approximation of the log-likelihood ratio.

Systematic uncertainties include contributions from flux, cross-section modeling, hadron re-interactions, detector effects, and finite statistics used in the background predictions (both MC and cosmic ray data). The flux uncertainties incorporate hadron production uncertainties, uncertainties on pion and nucleon scattering in the beryllium target and surrounding aluminum magnetic horn, and mis-modeling of the horn current. Following [20], these are implemented by reweighting the flux prediction and studying the propagated effects on event distributions. The cross-section uncertainties incorporate modeling uncertainties on the GENIE prediction [11, 13, 21], evaluated also by reweighting tools. The hadron-argon re-interaction uncertainties are associated with the propagation of hadrons through the detector, as modeled in GEANT4 [22]. The detector modeling and response uncertainties are evaluated using a novel data-driven technique. This uses *in-situ* measurements of distortions in the TPC wire readout signals due to various detector effects, such as diffusion, electron drift lifetime, electric field, and electronics response, to parametrize these effects at the TPC wire level, and provides a detector model-agnostic way to study and evaluate their effects on event distributions [23]. Additional systematics varying the charge recombination model, the scintillation light yield, and space charge effects [24, 25] are separately included. The uncertainty on photo-nuclear absorption of photons on argon was evaluated to be at the subpercent level, and is therefore omitted. There is also no assigned uncertainty for higher-order resonances or coherent single-photon production, which are not simulated in GENIE. Finally, an inconsistency was identified in the GENIE v3.0.6 reweighing code used to evaluate a small subset of systematic uncertainties, but was found to have negligible impact on the analysis sensitivity and thus has been ignored.

The fractional systematic uncertainties on the $1\gamma 1p$ and $1\gamma 0p$ total background events are summarized in Table III. The GENIE cross-section uncertainties dominate. This stems from the uncertainties on NC π^0 production on argon, which forms the largest background and has not been measured to high precision to date. Both crosssection and flux uncertainties are strongly correlated between the 1γ and 2γ event samples. The simultaneous fit to the 1γ and 2γ samples is equivalent to a 1γ -only fit where the background and uncertainty are conditionally constrained [26] by the 2γ samples. Given the 2γ samples' statistics, this constraint effectively reduces the total background systematic uncertainty of the $1\gamma 1p$ and $1\gamma 0p$ samples by 40% and 50%, and the total background prediction by 24.1% and 12.3%, respectively.

Type of Uncertainty	1010	$1\gamma 0p$
<u> </u>		
Flux model	7.4%	6.6%
GENIE cross-section model	24.8%	16.3%
GEANT4 re-interactions	1.1%	1.3%
Detector effects	12.2%	6.4%
Finite background statistics	8.3%	4.0%
Total Uncertainty (Unconstr.)	29.8%	19.2%
Total Uncertainty (Constr.)	17.8%	9.5%

TABLE III. Breakdown of background systematic uncertainties for the $1\gamma 1p$ and $1\gamma 0p$ samples.

The 90% CL sensitivity is quantified for a Feldman-Cousins-corrected limit in the case of a background-only observation, $x_{\Delta} = 0$, to be less than $x_{\Delta} = 2.5$, corresponding to $\mathcal{B}_{\text{eff}}(\Delta \to N\gamma) = 1.50\%$. Under a twohypothesis $\Delta\chi^2$ test, the expected sensitivity of the median experiment assuming the nominal prediction, to reject the LEE hypothesis ($x_{\text{MB}} = 3.18$) in favor of the nominal hypothesis $(x_{\Delta} = 1)$ is 1.5σ ; in the case of the median experiment assuming the LEE hypothesis, the sensitivity to reject the nominal hypothesis in favor of the LEE hypothesis is 1.6σ .

The reconstruction, selection, and fitting methods employed in this search were developed adhering to a signalblind analysis strategy, whereby the data was kept blind until the analysis was fully developed, with the exception of a small subset of the data consisting of 0.51×10^{20} POT, used for analysis validation. After $1\gamma 1p$ and $1\gamma 0p$ event samples were unblinded, 16 data events with

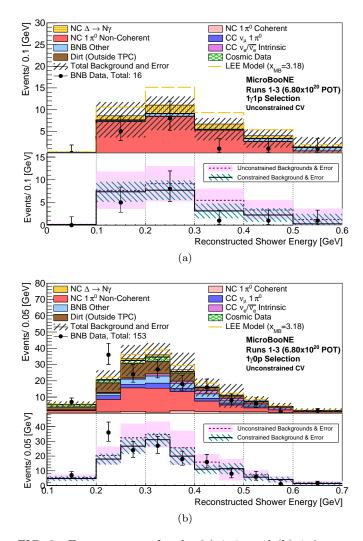


FIG. 2. Energy spectra for the (a) $1\gamma 1p$ and (b) $1\gamma 0p$ selected events. The upper section in each figure shows the unconstrained background predictions and breakdowns as a function of reconstructed shower energy. The lower section shows the total background prediction with systematic uncertainty both before and after the 2γ constraint. The local significance of the data fluctuation in the 200-250 MeV bin of (b) corresponds to 1.6σ ($\chi^2/dof = 3.66/1$) before the 2γ constraint, and 2.7σ ($\chi^2/dof = 8.54/1$) after. From MC studies, the probability of any one bin across all 16 1γ bins giving rise to a constrained $\chi^2 \geq 8.54$ is 4.74%.

	$1\gamma 1p$	$1\gamma 0p$
Unconstr. bkgd.	27.0 ± 8.1	165.4 ± 31.7
Constr. bkgd.	20.5 ± 3.6	145.1 ± 13.8
NC $\Delta \to N\gamma$	4.88	6.55
LEE $(x_{\rm MB} = 3.18)$	15.5	20.1
Data	16	153

TABLE IV. Number of predicted background, predicted signal, and observed data events for the $1\gamma 1p$ and $1\gamma 0p$ samples, with background systematic uncertainties.

an expected constrained background of 20.5 ± 3.6 (sys.) events were observed in the $1\gamma 1p$ event sample, and 153 data events with an expected constrained background of 145.1 ± 13.8 (sys.) events were observed in the $1\gamma 0p$ event sample. The reconstructed shower energy distributions of selected $1\gamma 1p$ and $1\gamma 0p$ events are shown in Fig. 2. Overall, a systematic deficit of data relative to the unconstrained MC prediction is observed, which is within systematic and statistical uncertainties, and consistent with a similar deficit in the 2γ event samples. The expected signal and background predictions are summarized in Table IV and Fig. 3, and compared to the observed data, both before and after applying the 2γ conditional constraint. The 2γ constraint reduces the total background prediction, consistently with the data to MC simulation ratio observed in the 2γ event samples.

The best-fit value for x_{Δ} obtained from the fit is 0, with a χ^2_{bf} of 5.53 for 15 degrees of freedom (dof). This measurement is in agreement with the nominal NC $\Delta \rightarrow$ $N\gamma$ rate (corresponding to $\mathcal{B}_{\text{eff}}(\Delta \rightarrow N\gamma) = 0.6\%$ and $x_{\Delta} = 1$) within 1σ (67.8% CL) with a χ^2 of 6.47 for 16 dof. The Feldman-Cousins calculated confidence limit leads to a one-sided bound on the normalization of NC $\Delta \rightarrow N\gamma$ events of $x_{\Delta} < 2.3$ (90% CL), corresponding to $\mathcal{B}_{\text{eff}}(\Delta \rightarrow N\gamma) < 1.38\%$ (90% CL). This is summarized in Fig. 4.

This result represents the most stringent limit on neutrino-induced NC $\Delta \rightarrow N\gamma$ on any nuclear target [6, 7], and a significant improvement over previous searches, in particular in the neutrino energy range below 1 GeV. Under a two-hypothesis test, the data rules out the interpretation of the MiniBooNE anomalous excess [27] as a factor of 3.18 enhancement to the rate of $\Delta \to N\gamma$, in favor of the nominal prediction at 94.8% CL (1.9σ) . While this is a model-dependent test of the Mini-BooNE LEE, and does not apply universally to all other photon-like interpretations, it provides an important constraint on this process and a first direct test of the Mini-BooNE LEE, and opens the door to further searches that focus on a broader range of models. Those include coherent single-photon production [5], of which anomalous contributions could give rise to additional events, as well as more exotic beyond-SM processes that manifest as single-photon events, such as co-linear e^+e^- pairs from

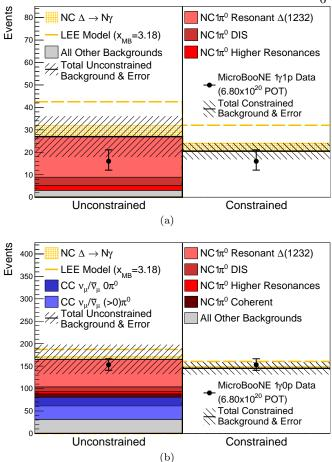


FIG. 3. The observed event rates for the (a) $1\gamma 1p$ and (b) $1\gamma 0p$ event samples, and comparisons to unconstrained (left) and constrained (right) background and LEE model predictions. The event rates are the sum of all events with reconstructed shower energy between 0-600 MeV and 100-700 MeV for (a) and (b), respectively. The one-bin background only conditionally constrained χ^2 is 0.63 and 0.18 for $1\gamma 1p$ and $1\gamma 0p$ respectively.

Z' [28, 29] or scalar [30] decays, among others. Follow-up MicroBooNE analyses will explicitly target these alternative hypotheses, as well as model-independent single-photon searches.

This document was prepared by the MicroBooNE collaboration using the resources of the Fermi National Accelerator Laboratory (Fermilab), a U.S. Department of Energy, Office of Science, HEP User Facility. Fermilab is managed by Fermi Research Alliance, LLC (FRA), acting under Contract No. DE-AC02-07CH11359. Micro-BooNE is supported by the following: the U.S. Department of Energy, Office of Science, Offices of High Energy Physics and Nuclear Physics; the U.S. National Science Foundation; the Swiss National Science Foundation; the Science and Technology Facilities Council (STFC), part of the United Kingdom Research and Innovation; the Royal Society (United Kingdom); and The European Union's Horizon 2020 Marie Skłodowska-Curie Actions.

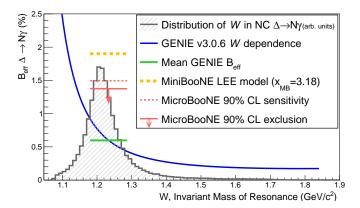


FIG. 4. The extracted 90% CL on the effective branching fraction of neutrino-induced NC $\Delta \rightarrow N\gamma$. The gray shaded histogram shows the distribution of W, the resonance invariant mass, for all simulated NC $\Delta \rightarrow N\gamma$. At low W, when the Δ is further off-shell, the dominant decay $\Delta \rightarrow N\pi^0$ becomes suppressed due to phase space effects around the $N\pi^0$ threshold, leading to an increased effective branching fraction to $N\gamma$. This is modeled in GENIE via the W-dependence as shown by the blue curve.

Additional support for the laser calibration system and cosmic ray tagger was provided by the Albert Einstein Center for Fundamental Physics, Bern, Switzerland.

* microboone_info@fnal.gov

- A. A. Aguilar-Arevalo *et al.* (MiniBooNE), Phys. Rev. Lett. **102**, 101802 (2009), arXiv:0812.2243 [hep-ex].
- [2] A. A. Aguilar-Arevalo *et al.* (MiniBooNE), Phys. Rev. Lett. **121**, 221801 (2018), arXiv:1805.12028 [hep-ex].
- [3] A. A. Aguilar-Arevalo *et al.* (MiniBooNE), Phys. Rev. D 103, 052002 (2021).
- [4] C. Athanassopoulos *et al.* (LSND), Phys. Rev. C 54, 2685 (1996), arXiv:nucl-ex/9605001.
- [5] E. Wang et al., Phys. Rev. C 89, 015503 (2014).
- [6] K. Abe *et al.* (T2K), J. Phys. G: Nucl. Part. Phys. 46, 08LT01 (2019).
- [7] C. Kullenberg *et al.* (NOMAD), Phys. Lett. B **706**, 268–275 (2012).
- [8] R. Acciarri et al. (MicroBooNE), JINST 12, P02017.
- [9] A. A. Aguilar-Arevalo *et al.* (MiniBooNE), Phys. Rev. D 79, 072002 (2009).
- [10] D. Casper, Nucl. Phys. B Proc. Suppl. 112, 161 (2002).
- [11] MicroBooNE, in Preparation (2021).
- [12] C. Andreopoulos *et al.*, Nucl. Instrum. Meth. A **614**, 87 (2010), arXiv:0905.2517 [hep-ph].
- [13] J. Tena-Vidal *et al.* (GENIE Collaboration), arXiv:2104.09179 (2021).
- [14] L. Alvarez-Ruso, J. Nieves, E. Sala, and E. Wang, Journal of Physics: Conference Series 1056, 012001 (2018).
- [15] R. Acciarri *et al.* (MicroBooNE), Eur. Phys. J. C 78, 82 (2018).
- [16] T. Chen and C. Guestrin (Association for Computing Machinery, New York, NY, USA, 2016) pp. 785–794.
- [17] M. Ester et al., KDD'96: Proceedings of the Second

International Conference on Knowledge Discovery and Data Mining , 226 (1996).

- [18] G. J. Feldman and R. D. Cousins, Phys. Rev. D 57, 3873 (1998).
- [19] X. Ji et al., Nucl. Instr. and Meth. A 961, 163677 (2020).
- [20] P. Abratenko *et al.* (MicroBooNE), Phys. Rev. Lett. **123**, 131801 (2019), arXiv:1905.09694 [hep-ex].
- [21] C. Andreopoulos *et al.*, Nucl. Instr. and Meth. A **614**, 87 (2010).
- [22] S. Agostinelli *et al.*, Nucl. Instr. and Meth. A **506**, 250 (2003).
- [23] MicroBooNE, in Preparation (2021).
- [24] P. Abratenko et al. (MicroBooNE), JINST 15, P07010.
- [25] P. Abratenko et al. (MicroBooNE), JINST 15, P12037.
- [26] M. L. Eaton, Multivariate statistics : a vector space approach, Wiley series in probability and mathematical statistics. Probability and mathematical statistics. (Wiley, New York, 1983 - 1983).
- [27] A. Aguilar-Arevalo *et al.* (MiniBooNE), Phys. Rev. Lett. 102, 101802 (2009).
- [28] E. Bertuzzo et al., Phys. Rev. Lett. 121, 241801 (2018).
- [29] P. Ballett et al., Phys. Rev. D 99, 071701 (2019).
- [30] W. Abdallah, R. Gandhi, and S. Roy, Preprint (2020), arXiv:2010.06159 [hep-ph].